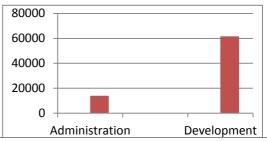
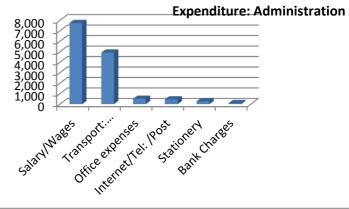
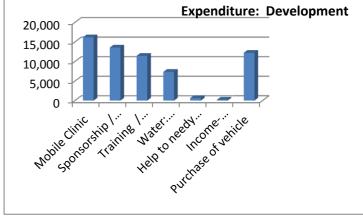
BkB Income & Expenditure Year ended 28th February 2013

		2012-2013		2011-2012	
		£'s	£'s	£'s	£'s
Fund balance brought forward		_	6,025		10,974
INCOME		_			
Donations	United Kingdom	50,504		43,013	
	United States	23,812		1,386	
	Cash Deposit UK	478	74,794	8,694	
Other Income	Sale of Farm Produce	1,179			
	Sale of Truck	1,272	2,451	751	
	Total income		77,245		53,844
EXPENDITURE					
Administration					
Salary/Wages		7,741		5,707	
Transport: Petrol/service		4,915		3,650	
Office expenses		509		634	
Internet/Tel: /Post		452		445	
Stationery		273		256	
Bank Charges		89	13,979	57	10,748
Development					
Mobile Clinic		16,178		14,908	
Sponsorship / Education		13,553		10,652	
Training / Demonstration Farm		11,441		14,343	
Water: Protected Springs		7,338		5,589	
Help to needy Orphan Families		632		932	
Income-Generating Projects		224		430	
Purchase of vehicle		12,216			
Farm Solar System			61,582	1,184	48,038
	Total Expenditure		75,561	_	58,786
Su	rplus / Deficit for the year		1,684		4,942
Balance carried forward			7,709		6,032
translated at average exchange rate of £1 =		= 3	,929 shillings	3	0,032 ,984 shilling







Manager: **Ssagala David** PO Box 28009 (00256) 772519570

begakwabega99@hotmail.com
Accountant: Kyazze Teresa

Admisintrator: Nattabi Gladys